

#### **UK Office**

Everest Biotech Ltd

Cherwell Innovation Centre 77 Heyford Park Upper Heyford Oxfordshire OX25 5HD UK

Enquiries: info@everestbiotech.com Sales: <u>sales@everestbiotech.com</u> Tech support: <u>support@everestbiotech.com</u>

Tel: +44 (0)1869 238326 Fax: +44 (0)1869 238327

## **US Office**

#### **Everest Biotech c/o Abcore**

405 Maple Street, Suite A106 Ramona, CA 92065 USA

Inquiries: info@everestbiotech.com Sales: usasales@everestbiotech.com Tech support: support@everestbiotech.com

Tel: 888-320-4628 (toll-free) Fax: 888-841-9041

www.everestbiotech.com

Research Use Only. Not for diagnostic or therapeutic use.

# EB11810 - Goat Anti-cardiac troponin T Antibody

Size: 100µg specific antibody in 200µl

# **C**

### **Target Protein**

**Principal Names:** cardiac muscle troponin T, cardiomyopathy, dilated 1D (autosomal dominant), cardiomyopathy, hypertrophic 2, CMH2, CMPD2, cTnT, LVNC6, MGC3889, OTTHUMP00000033864, OTTHUMP00000033865, OTTHUMP00000033866, OTTHUMP00000033867, OTTHUMP00000033870, OTTHUMP00000218095, RCM3, TNNT2, TnTC, troponin T type 2 (cardiac), troponin T, cardiac muscle, troponin T2, cardiac

Official Symbol: TNNT2

Accession Number(s): NP\_000355.2; NP\_001001430.1; NP\_001001431.1; NP\_001001432.1

#### Human GeneID(s): 7139

Non-Human GeneID(s): 21956 (mouse), 24837 (rat)

**Important Comments:** This antibody is expected to recognize all reported isoforms (NP\_000355.2; NP\_001001430.1; NP\_001001431.1; NP\_001001432.1).

#### Immunogen

Peptide with sequence C-RNRINDNQKVSKT, from the C Terminus of the protein sequence according to NP\_000355.2; NP\_001001430.1; NP\_001001431.1; NP\_001001432.1.

Please note the peptide is available for sale.

# **Purification and Storage**

Purified from goat serum by ammonium sulphate precipitation followed by antigen affinity chromatography using the immunizing peptide.

Supplied at 0.5 mg/ml in Tris saline, 0.02% sodium azide, pH7.3 with 0.5% bovine serum albumin.

Aliquot and store at -20°C. Minimize freezing and thawing.

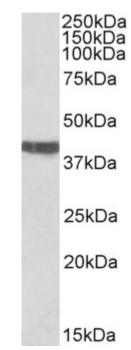
# **Applications Tested**

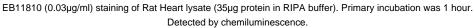
Peptide ELISA: antibody detection limit dilution 1:128000.

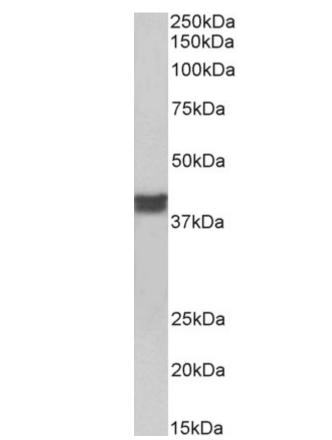
**Western blot:** Approx 40kDa band observed in Human, fetal Mouse and adult Rat and Pig Heart lysates (calculated MW of 35.6kDa according to Human NP\_000355.2 and 35.7kDa according to Rat NP\_036808.1). The observed molecular weight corresponds to earlier findings in literature with different antibodies (Luedde et al, Cardiovasc Res. 2010 Jun 1;86(3):452-60. PMID:20083571). Recommended concentration: 0.03-0.1µg/ml.

#### **Species Reactivity**

Tested: Human, Mouse, Rat, Pig Expected from sequence similarity: Human, Mouse, Rat, Cat, Dog, Pig, Cow







EB11810 (0.01µg/ml) staining of Pig Heart lysate (35µg protein in RIPA buffer). Primary incubation was 1 hour. Detected by chemiluminescence.