

### **UK Office**

#### **Everest Biotech Ltd**

Cherwell Innovation Centre

77 Heyford Park
Upper Heyford
Oxfordshire
OX25 5HD
UK

**Enquiries:** 

info@everestbiotech.com

Sales:

sales@everestbiotech.com

Tech support:

support@everestbiotech.com

Tel: +44 (0)1869 238326 Fax: +44 (0)1869 238327

#### **US Office**

### **Everest Biotech c/o Abcore**

405 Maple Street, Suite A106 Ramona,

CA 92065 USA

Inquiries:

info@everestbiotech.com

Sales:

 $\underline{usasales@everest biotech.com}$ 

Tech support:

support@everestbiotech.com

Tel: 888-320-4628 (toll-free)

Fax: 888-841-9041

www.everestbiotech.com

Research Use Only. Not for diagnostic or therapeutic use.

# EB07242 - Goat Anti-Catenin alpha1 Antibody

Size: 100µg specific antibody in 200µl



## **Target Protein**

**Principal Names:** catenin (cadherin-associated protein), alpha 1, 102kDa, HGNC:2509, CTNNA1, CAP102, FLJ36832, alpha 1 (102kD), alpha-E-catenin, alpha-catenin, alpha-catenin, cadherin-associated protein,102kDa, catenin (cadherin-associated protein), alpha 1 (102kD), catenin, alpha 1

Official Symbol: CTNNA1

Accession Number(s): NP\_001894.2

Human GeneID(s): 1495

Non-Human GenelD(s): 12385 (mouse), 307505 (rat)

# Immunogen

Peptide with sequence C-KREKQDETQTKIK, from the internal region of the protein sequence according to NP\_001894.2.

Please note the peptide is available for sale.

## **Purification and Storage**

Purified from goat serum by ammonium sulphate precipitation followed by antigen affinity chromatography using the immunizing peptide.

Supplied at 0.5 mg/ml in Tris saline, 0.02% sodium azide, pH7.3 with 0.5% bovine serum albumin

Aliquot and store at -20°C. Minimize freezing and thawing.

## **Applications Tested**

Peptide ELISA: antibody detection limit dilution 1:32000.

Western blot: Approx 100kDa band observed in human colon and human skin lysates (calculated MW of 100kDa according to NP\_001894.2). Recommended concentration: 1-3μg/ml.

**IHC:** Paraffin embedded Human Prostate and Uterus. Recommended concentration: 3.75µg/ml.

## **Species Reactivity**


Tested: Human

Expected from sequence similarity: Human, Mouse, Rat, Dog

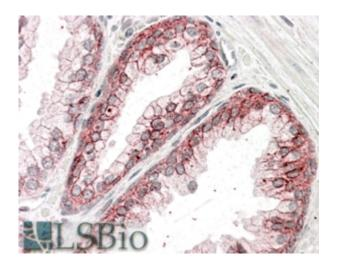
250kDa 150kDa 100kDa 75kDa 50kDa 37kDa 25kDa 20kDa 15kDa

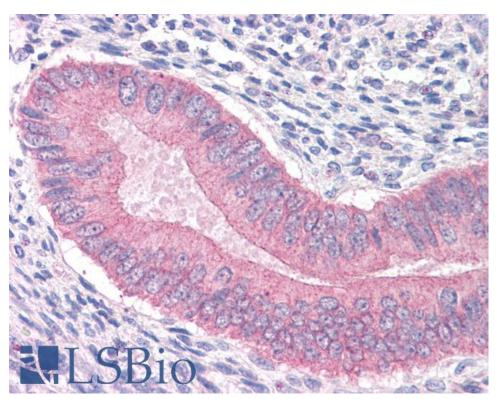
EB07242 (1µg/ml) staining of human colon lysate (35µg protein in RIPA buffer). Primary incubation was 1 hour.

Detected by chemiluminescence.



HEK293 overexpressing Human CTNNA1 (RC201766) and probed with EB07242 (mock transfection in first lane), tested by Origene.





EB07242 (3.75 $\mu$ g/ml) staining of paraffin embedded Human Uterus. Steamed antigen retrieval with citrate buffer pH 6, AP-staining.